

## **Broader Regional Market Metrics (CTS)**

New York Independent System Operator

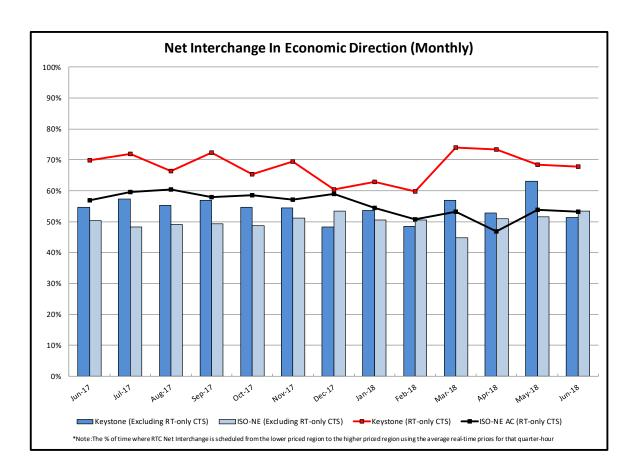
June 2018

Charts<sup>1</sup> Prepared by NYISO Market Operations – Market Validation

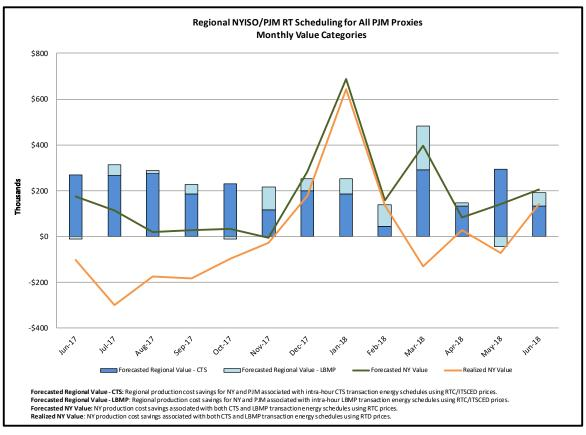
<sup>&</sup>lt;sup>1</sup> All MW Values include the absolute sum of both imports + exports. Wheels have been excluded.

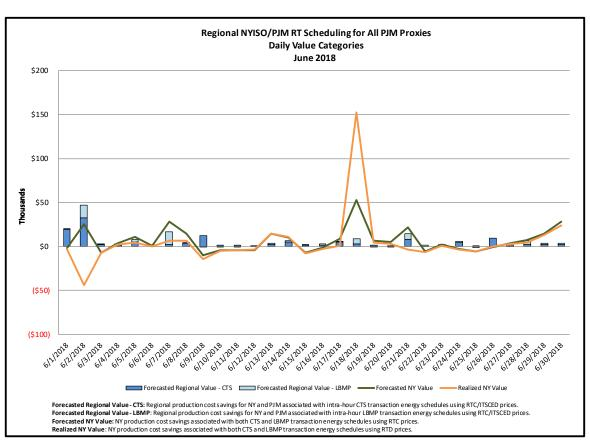
<sup>&</sup>quot;Forecasted Prices" refer to NYISO's RTC LBMP and RTO's LMP used in RTC. "Real-time Prices" refer to NYISO's RTD LBMP and RTO's Real-time LMP. Forecasted Prices are used during NYISO's RTC evaluation to schedule transactions. Real-time Prices are used to settle transactions. Price Spreads are always calculated as NYISO's LBMP minus RTO's LMP.



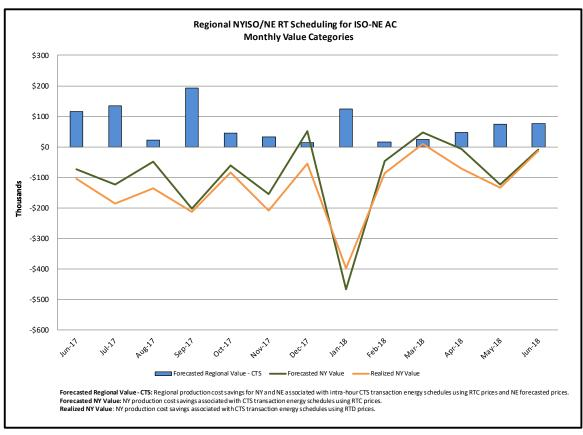


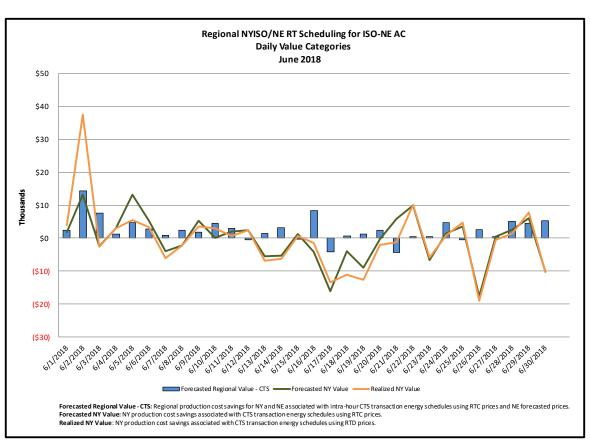














Regional NYISO RT Scheduling	
<u>Category</u>	<u>Description</u>
Forecasted Regional Value - CTS	Forecasted regional production cost savings from the intra-hour (non-TOH) energy schedule changes <sup>2</sup> on CTS bids (Intra-hour CTS Schedule Changes * [NY RTC LBMP – PJM or ISO-NE's Forecasted LMP]).
Forecasted Regional Value - LBMP	Forecasted regional production cost savings from the intra-hour (non-TOH) energy schedule changes <sup>2</sup> on LBMP bids (Intra-hour LBMP Schedule Changes * [NY RTC LBMP - PJM or ISO-NE's Forecasted LMP]).
— Forecasted NY Value	Forecasted NY production cost savings from the intra-hour (non-TOH) energy schedule changes <sup>2</sup> on CTS and LBMP bids (Total Intra-hour CTS & LBMP Schedule Changes * NY RTC LBMP).
Realized NY Value	Realized NY production cost savings from the intra-hour (non-TOH) energy schedule changes <sup>2</sup> on CTS and LBMP bids (Total Intra-hour CTS & LBMP Schedule Changes * NY RTD LBMP).

<sup>2</sup> Note: Schedule changes associated with manual Operator actions such as curtailments and/or transaction derates, and that have a significant impact (either positive or negative) to the above metrics, are generally excluded.



